# Collections BROCHURE

Tennsylvania

EDITION 24»1

CELEBRATING \* OF ADDING Value & GOING STRONG

#### THE HOMESTEAD COLLECTION



Let yourself be enveloped in the inviting elements of the Homestead Bedroom. Gently arched tops extend a warm invitation that the classy arches and open spaces echo. This warmth is perfectly balanced with heavy tops and legs. Solid hardwoods speak of ageless endurance and boundless strength. Go ahead wrap yourself in the ideal feeling of coming home.

» Available with bonded leather panels in HB and FB.





» Curved tops create a softer inviting appeal.



- » 1" thick solid tops
- » Heavy legs with solid inset side panels » Classy Arch rails







 $18^{1}/2$  D x  $21^{1}/2$  L x  $28^{1}/2$  H

**560:** Homestead Nightstand w/ Door



 $18^{1}/{_2}\text{``} D \ x \ 27^{1}/{_2}\text{``} L \ x \ 28^{1}/{_2}\text{``} H$ 



 $18^{1}/{_2}^{\prime\prime}$  D x  $21^{1}/{_2}^{\prime\prime}$  L x  $28^{1}/{_2}^{\prime\prime}$  H



**564:** Homestead 3 Drawer Nightstand **565:** Homestead Nightstand w/ Tray **567:** Homestead 1 Drawer Nightstand 181/2" D x 211/2" L x 281/2" H



MESTEAD BEDROOM

**563:** Homestead Chest of Drawers  $20^{1}\mbox{/}\mbox{2"}$  D x 36" L x 54  $\mbox{3}\mbox{4"}$  H



569: Homestead Chest on Chest  $20^{1} \mbox{\ensuremath{\mbox{4}}{\mbox{\ensuremath{\mbox{0}}{\mbox{\ensuremath{\mbox{0}}{\mbox{\ensuremath{\mbox{0}}{\mbox{\ensuremath{\mbox{0}}{\mbox{\ensuremath{\mbox{0}}{\mbox{\ensuremath{\mbox{0}}{\mbox{\ensuremath{\mbox{0}}{\mbox{\ensuremath{\mbox{0}}{\mbox{\ensuremath{\mbox{0}}{\mbox{\ensuremath{\mbox{0}}{\mbox{\ensuremath{\mbox{0}}{\mbox{\ensuremath{\mbox{0}}{\mbox{\ensuremath{\mbox{0}}{\mbox{\ensuremath{\mbox{0}}{\mbox{\ensuremath{\mbox{\ensuremath{\mbox{0}}{\mbox{\ensuremath{\mbox{\ensuremath}}}}}}}}}}}}} 10\ \mbox{\ensuremath{\mbox{\mbox{\mbox{\ensuremath}}}}}}}}} \mbox{\ensuremath{\mbox{\mbox{\mbox{\ensuremath}}}}}}}} \mbox{\ensuremath{\mbox{\mbox{\mbox{\ensuremath}}}}}}}} \mbox{\ensuremath{\mbox{\mbox{\mbox{\ensuremath}}}}}}}}} \mbox{\ensuremath{\mbox{\mbox{\mbox{\ensuremath}}}}}}}} \mbox{\ensuremath{\mbox{\mbox{\ensuremath}}}}}}} \mbox{\ensuremath{\mbox{\mbox{\mbox{\ensuremath}}}}}}}} \mbox{\ensuremath{\mbox{\mbox{\ensuremath}}}}}}} \mbox{\ensuremath{\mbox{\mbox{\ensuremath}}}}}}} \mbox{\ensuremath{\mbox{\ensuremath}}}}} \mbox{\ensuremath{\mbox{\mbox{\ensuremath}}}}} \mbox{\ensuremath{\mbox{\mbox{\ensuremath}}}}}} \mbox{\ensuremath{\mbox{\mbox{\ensuremath}}}}}} \mbox{\ensuremath{\mbox{\ensuremath}}}}} \mbox{\ensuremath{\mbox{\ensuremath}}}}} \mbox{\ensuremath{\mbox{\ensuremath}}}}} \mbox{\ensuremath{\mbox{\e$ 



561: Homestead Triple Dresser  $20^{1}/{^{2}}\text{`D x }64^{3}/{^{4}}\text{`L x }37^{1}/{^{4}}\text{`H}$ » Shown 568: Optional Dresser Mirror



**562:** Homestead Mule Chest  $20^{1}/{^{2}}$  D x  $64^{3}/{^{4}}$  L x  $50\,{^{3}}/{^{4}}$  H » Shown 528: Optional Mule Mirror



566: Homestead Master 9 Dr Dresser  $20^{1}/2$  D x  $64^{3}/4$  L x 43 H



523: Homestead Cheval Mirror  $18\ensuremath{\text{''}}\,\text{D}\,\text{x}\,26\,\ensuremath{^{3}\text{/4}}\ensuremath{^{\prime\prime}}\,\text{L}\,\text{x}\,67\ensuremath{^{\prime\prime}}\,\text{H}$ 



Please scan with your phone to visit our website.

#### GET TO KNOW US A LITTLE BETTER

In 1990 an inquisitive young farm boy became intrigued with the art of woodcraft while working in a neighbor's woodworking shop. In his scant spare time among the seemingly endless hard work on the farm, Elam Esh started studying furniture journals and soon, building his own designs. It wasn't long till demand for his design led to a start-up business in a barn on his father's farm. At the suggestion of a friend, he found that his interest in balance and perception was a good match for the clean lines of Mission and Shaker style furniture.

Over thirty years later, the Christian morals and hard work ethic fostered on the farm are now rooted in the Country Classic Collection, delivering strong value and honesty in both designs and relations. Today the Country Classic Collection continues to grow with a beautiful selection of Mission, Shaker, Contemporary, and Modern styles. It's all Amish handcrafted uniquely for you in the heart of Pennsylvania Dutch country.

#### WE STAND BEHIND WHAT WE BUILD

#### **Our Promise To You**

- » We promise the handcrafted furniture you purchase is free from defects in material and workmanship for the life of the product.
- » We promise that, if the furniture should fail as a result of defective workmanship, we will repair it, or replace it, with the same or similar piece of furniture.

#### What We Hope You Never Have To Do

» But in the event you need to make a claim, we're always here to help. Simply contact the store that you bought your furniture from and we will make things right. If it is deemed necessary to return the product to our workshop, all packing and shipping costs will be charged to the purchaser. Thank you for choosing the Country Classic Collection and putting your trust in our dedicated Craftsman!

#### CUSTOM, LEAN AND AGILE

#### What we do and why we do it

Yes, we build furniture, but the reason we are here is to serve you. We are primarily in the business of satisfying customers. We do that by embracing lean techniques. We are constantly working on eliminating waste and making the best use of the precious recourses God has provided us. By doing this with both our time and materials, we can achieve our goal of delivering value that you are completely satisfied with.

#### Go ahead - Customize it!

Because of these innovations in lean manufacturing, each piece is built to order for you with your choice of color, hardware and wood species, as well as any size changes you may need. We can change sizes on any piece to make it longer, higher or wider. You can even add drawers and doors to get exactly what you want. We work hard to better satisfy, so go ahead and customize it to fit your needs!



2TRG: (121) Smoke Tops with (93) Ancient Ivory with Rubthrough Graphite Glaze base on Rustic Oak -» FEATURE:

#### THE FARMSTEAD COLLECTION

Attractive paneling reflects the sturdy structure of the age-old barn



**STURDY** 

FARMS

EAD

BEDROOM

The journey begins when a young boy, his dreams and his entrepreneurial spirit start learning the trade of fine craftsmanship on his father's Farmstead. The interest grows into a passion which blossoms into years of wonderful artistry. Now over a quarter century later, this collection is designed in legacy of the enduring Farmstead where his vision was fostered.

OPTIONAL OLB:

» Optional accent lights » Quality LED touch lighting





- » Graciously rounded edges
- Classy paneled drawer fronts



#### » OPTIONAL OLM: FOR 765/768

» Optional accent lights » Quality LFD touch lighting



#### BED OPTIONS

- AB: Wider rails for adjustable bed bases
- HB: Headboard only
- LP: Low profile footboard D2/D6: 2 & 6 drawer storage options
- \* R6: Raised 6 drawer storage option PF: Platform Beds
- \* Farmstead R6 Beds come with a standard footboard.
- (≫) TO ORDER: Simply add the abbreviation to the end of the item number. ORDER EXAMPLE: 715D2

Finish



715: Farmstead Queen Bed

71" D x 871/2" L x 593/4" H

(716: Full 717: King 718: Twin)

762: Farmstead Mule Chest 21" D x 63" L x 501/4" H » Shown 765: Farmstead Mule Chest Mirror



SHOWN: AT Antiquing with

(104) Seely on Rustic Oak

769: Farmstead Chest on Chest  $21\ensuremath{\text{''}}\ D\ x\ 35\ensuremath{\text{''}}\ L\ x\ 61\ensuremath{^{1}/_{2}}\ensuremath{\text{''}}\ H$ 



761: Farmstead 63" Dresser 21" D x 63" L x 34" H » Shown 768: Farmstead Dresser Mirror



SHOWN: 2T: Two Tone (121) Smoke Top and (93) Ancient Ivory with RG: Rubthrough on Rustic Oak with B1128-OB Hardware

763: Farmstead Chest of Drawers 21" D x 35" L x 50 $^1$ /4" H



764: Farmstead 3 Dr. Nightstand 19" D x 26" L x 29" H



767: Farmstead 1 Dr. Nightstand 19" D x 20" L x 29" H



STANDARD ORDER PROCESS: Follow these simple steps. You will be directed by the Icons below to help you through the Order Process on the following Options pages.

1

CHOOSE YOUR **SPECIES** 



CHOOSE YOUR COLOR



CHOOSE YOUR **HARDWARE** 



CHOOSE YOUR **CUSTOM OPTIONS** 

THIS STEP

IS OPTIONAL



OPTIONAL DIMENSION & COMPONENT CUSTOMIZATION: If you love our furniture but need a custom size or feature follow this process.

#### 1. CHOOSE YOUR PIECE

#### **EXAMPLE**



035: Mission Phone Stand 14" D x 16" L x 30" H

#### 2. NOTE CHANGES

Square Legs. Place Shelf

in center

# 3. RECEIVE YOUR ORDER





\* UNIQUE \* TO YOU







— TO LEARN MORE — ABOUT REAL AMERICAN HARDWOOD PLEASE SCAN THIS QR CODE.



#### SPECIALTY FINISHES ARE A BEAUTIFUL ADDITION TO ANY FURNITURE CHOICE.

Simply add the code before the OCS color you choose to order. (Specialty charges may apply.)

#### 0: Red Oak

#### A beautiful hardwood chosen 50% of the time by Americans for their home furnishings. With three dimensional warmth, relatively uniform color and great durability this species is a popular choice for a reason. It has long been an American staple being the most widely used and purposeful wood since the colonial days.





Our popular Red Oak species but with the rustic charm of nature's knots & pits. Like our other Rustic species the open knots get filled on tops and shelves with black epoxy that highlight the natural beauty of this popular hardwood.



# **LD: Light Distressing**

Worm holes, light splits and light dents all highlighted with a brushed glaze to give it an aged appearance.

Specially Finishes



#### AT: Antiquing

Worm holes, heavy splits, dents, gouges and worn and filed edges are all highlighted with a brushed glaze to give it and antiquated appearance.

**AVAILABLE ANY COLOR OR SPECIES** 

LD, AT & RG-RP colors will be darker than the standard color

samples because of the glaze that is applied.



#### M: Maple (Unselected)

Grown and sustainably harvested from the Great Lakes to the Appalachian mountains. Maple is harder than Red Oak and has a durable, tight grain structure. Its tones are more yellow and creamy than cherry. The luster and changing beauty it creates as light infuses it from different angles plus the natural coloration makes Maple one of the most attractive American hardwoods. We use mostly "heart wood" thus the color tones vary from light to beige to dark brown.



The finest growth occurs right here in our home

that has made it a favorite for state rooms and

mansions which is why this species has become

synonymous with wealth and quality. It includes

small pitch pockets of mineral and is susceptible

to UV and will always darken with light exposure.

state of PA and in West Virginia. The lighter reddish-brown tones create a warm, luxurious look

#### **WRM: Wormy Maple**

**RC: Rustic Cherry** 

with an unexpected flare.

Graded out from standard Maple because of the dark "sap streaks" that naturally occur. It is also graded separately for the many "worm" holes thus giving it its name. This is an attractive choice for those who love the natural beauty and variation of wood patterns. The dark and light combined with sap streaks and "worm" holes give it a charming and naturally rustic appeal.



The same wood as Cherry but with the natural beauty of the "heart wood" (from the center of the

tree). This arresting choice contains more of the

well as knots and natural cracks and splits. The

character forms a unique and rustic appearance

"sap wood" and "pitting" than standard cherry as

#### RP: Rub Through with Provincial (brown) Glaze Rub through edges are highlighted with brown glaze to give it a worn appearance.



#### RG: Rubthrough with Graphite (grey) Glaze Rub through edges are highlighted with a grey/charcoal glaze that gives a worn appearance.



#### 2T: Standard Two Tone

With your choice of any 2 stain or paint color combinations.



## **RH: Rustic Hickory**

C: Cherry

All the strength and durability you would expect from grade Hickory but with the added beauty of knots and pits. Open knots & pits get filled in tops of shelves with black epoxy giving an even surface while highlighting the character of this hardwood. Tell a story — make a statement. Revel in natures handiwork.









# ALL COLORS ARE AVAILABLE ON ANY SPECIES. Unfinished and two-tone colors are also available

DESIGNATES MOST POPULAR COLORS.









100 NAT: Natural

101 GO: Golden Oak














135 DRW: Driftwood

**111 BOS:** Boston









107 WAS: Washington













136 GST: Greystone **230 ONX:** Onyx

























111 BOS: Boston



119 CAP: Cappuccino







117 ASB: Asbury





228 RT: Rich Tobacco

























228 RT: Rich Tobacco





112 PRO: Provincial













110 MED: Medium



ALL COLORS ARE AVAILABLE ON ANY SPECIES. Unfinished and two-tone colors are also available

SHOWN ON MAPLE WOOD



CUSTOM

OPTIONS



132 SAN: Sand

2107: Driftwood

1616: Stormy Sky

**121 SMO:** Smoke

840: Kensington Blue

122 COC: Cocoa

2136: Agean Teal


1631: Midnight Oil CHOOSE YOUR



These beautiful faux leather options are available on most dining, office chairs, bars tools, and beds as well as other select items. Along with great looks it is extremely durable, UV resistant and easy to clean. Choose from the color tones below.



CAR: Carmine











#### THE FOLLOWING HARDWARE IS AVAILABLE ON ALL COLLECTIONS:

» Knobs will be used on doors if style has a knob option — unless clearly ordered otherwise.



SM-BD: Stickley Mission Door Pull Black 3" C-C



SM-B: Stickley Mission Pull Black 3 "C-C



**SM-ED:** Stickley Mission Door Pull Antique English 3 "C-C



SM-E: Stickley Mission Pull Antique English 3"C-C



SM-CD: Stickley Mission Door Pull Antique Copper 3 " C - C



SM-C: Stickley Mission Pull Antique Copper 3 " C - C



M-BD: Mission Door Pull



M-B: Mission Pull Black 3 "C-C



WK: Wooden Knob



F-BK: Forgings Knob Black



**F-B:** Forgings Pull



F-OBK: Forgings Knob



F-0B: Forgings Pull Oil Rubbed Bronze 3"C-C



IF-NK / IF-N: Iron Forgings Knob/Pull Weathered Nickel 33/4" C-C



BF-BK / BF-B: Belfast Knob/Pull Black 5" C-C (Pull Only)



B1-NK: Belcastel Knob



B1128-N: Belcastel Pull



B1-BK / B1128-B: Belcastel Knob/Pull Gun Metal Black 5" C-C



B1-0BK / B1128-0B: Belcastel Pull Antiqued Bronze 5" C-C



ST192-SBZ: Stanton Pull - Satin Bronze 71/2" C-C



ST-SBZK / ST128-SBZ: Stanton Knob/Pull - Satin Bronze 5" C-C



ST192-B: Stanton Pull - Black  $7^1/2$  C-C



ST-BK / ST128-B: Stanton Knob/Pull - Black 5" C-C



FL-BK Cup Knob



FL-B: Cup Pull



FL-OBK: Cup Knob Oil Rubbed Bronze



FL-0B: Cup Pull Oil Rubbed Bronze 3" C-C



FL-NK: Cup Knob Nickel



FL-N: Cup Pull



FL-SBZK: Cup Knob Satin bronze



FL-SBZ: Cup Pull



BP-BK: Bar Pull Knob



BP96-B: Bar Pull



BP192-B: Bar Pull



BP-SBZK: Bar Pull Knob



BP96-SBZ: Bar Pull Satin bronze 3 3/4" C-C



BP192-SBZ: Bar Pull



ML-BK / ML160-B: Milan Knob/Pull



ML96-B: Milan Pull



ML-OBK: Milan Knob Oil Rubbed Bronze



ML96-0B: Milan Pull



ML160-0B: Milan Pull



ML-NK: Milan Knob



ML96-N: Milan Pull



ML160-N: Milan Pull Nickel 6 1/4" C-C



LY-NK: Leyton Knob Nickel



LY96-N: Leyton Pull Nickel 3 3/4" C-C



LY128-B: Leyton Pull Nickel 5" C-C



LY-BK: Leyton Knob Matte Black



LY96-B: Leyton Pull Nickel 3 3/4" C-C



LY128-B: Leyton Pull Matte Black 5" C-C



LY-OBK / LY128-OB: Leyton Knob/Pull Oil Rubbed Bronze 5" C-C (Pull only)



**LY96-OB:** Leyton Pull Oil Rubbed Bronze 3 3/4" C-C

#### FEATURES OF AMERICAN CRAFTSMANSHIP:



SOLID AMERICAN HARDWOODS Sustainable, enduring! Truly grown and raised in America.



ATTENTION TO DETAIL The underside gets the same treatment as the top; stained, sealed, sanded and finished.



DURABLE FINISH Durable catalyzed conversion finish that is extremely resistant to liquids and most other stains.



COUNTRY CLASSIC BRAND Each piece is proudly branded with the Country Classic Collection logo: Made in PA



ADJUSTABLE SHELVING Our entertainments, chinas, and select cabinets have adjustable shelves for easy customization.



DOVE TAILED DRAWER All drawers are dovetailed, solid Maple wood with a natural finish



100LB DRAWER CAPACITY All items with drawers come standard with 100lb capacity slides



FULL EXTENSION GLIDE All drawers are installed with smooth, ball-bearing, full-extension drawer glides.





SHOWN: (104) Seely with LY128-OB Hardware on Maple Wood

#### THE SIMPLICITY BEDROOM COLLECTION



STURDY COMPLIANT

Experience nostalgia with a modern flare. Welcome to the Simplicity collection. A simplistic design that takes its cues from the Shaker era but with a decidedly modern edge. Reverse beveled tops, tapered legs and slight arches create a cultured appeal without getting complex. Its simplicity mastered.



455PF/455: Simplicity Queen Platform Bed (**456PF**/456: Full **457PF**/457: King **458PF**/456: Twin)

# simply order without the PF at end of item #.

SHOWN: Maple with (2T) Two tone; (122)Cocoa tops, (AC29) San Ant. Grey Bases with ST128-B pulls



**466:** Simplicity Dresser 19<sup>7</sup>/8" D x 48" L x 34<sup>1</sup>/2" H » Shown 468: Simplicity Dresser Mirror



**463:** Simplicity Chest of Drawers 19<sup>7</sup>/<sub>8</sub>" D x 30<sup>1</sup>/<sub>4</sub>" L x 51<sup>1</sup>/<sub>2</sub>" H

#### BED OPTIONS

- AB: Wider rails for adjustable bed bases
- $\textbf{HB:} \ \textbf{Headboard only}$
- LP: Low profile footboard D2/D6: 2 & 6 drawer storage options
- \* **R6:** Raised 6 drawer storage option
- PF: Platform Beds
- ${}^{\star}$  Simplicity R6 Beds come with a standard footboard. - >> TO ORDER: Simply add the abbreviation to the

end of the item number. ORDER EXAMPLE: 455D2



**464:** Simplicity 3 Drawer Nightstand **467:** Simplicity 1 Drawer Nightstand 19<sup>7</sup>/8″ D x 22<sup>1</sup>/4″ L x 28″ H 197/8" D x 20" L x 29" H

» Reverse beveled tops add a sense of refinement



» Stylish hardware with a contemporary flare



» FEATURE:

» Tapered legs and slightly arched sides complete the cultured appeal



----- SHOWN: Maple wood with OCS (104) Seely

**462:** Simplicity Mule Chest 19<sup>7</sup>/8" D x 64" L x 52<sup>1</sup>/2" H

» Shown 465: Simplicity Mule Chest Mirror



**461:** Simplicity Large 6 Drawer Dresser  $19^{7/8}$  D x  $64^{\circ}$  L x  $36^{\circ}$  H

» Shown 468: Simplicity Dresser Mirror



**469:** Simplicity Chest on Chest 197/8" D x 373/4" L x 62" H







SHOWN: (119) Cappuccino on Rustic Hickory wood —

#### MISSION BEDROOM COLLECTION



The Mission Collection reflects a style of furniture known as Mission, Arts & Crafts, Craftsman, and Quaint, introduced to America by the designer Gustav Stickley. This traditional Mission goes well with a wide range of decor tastes and will make itself at home in any bedroom.

#### BED OPTIONS

- AB: Wider rails for adjustable bed bases
- **HB**: Headboard only
- $\textbf{LP:} \ Low \ profile \ footboard$
- D2/D6: 2 & 6 drawer storage options
- \* R6: Raised 6 drawer storage option PF: Platform Beds
- $\ensuremath{^{\star}}$  Mission R6 Beds come with a standard footboard.
- TO ORDER: Simply add the abbreviation to the end of the item number. ORDER EXAMPLE: 215D2



215R6: Mission Deluxe Raised 6 Drawer Bed 68" D x 87" L x 593/4" H 216R6: Full 217R6: King 218R3: Twin-3 Drawer



215D6: Mission Queen 6 Drawer Platform Bed 68" D x 87" L x 593/4" H 216D6: Full 217D6: King 218D1: Twin-3 Drawer



831/2" D x 87" L x 593/4" H 215: Queen 216: Full 218: Twin



212: Bed Steps 22" Wide 191/4" D x 22" L x 15" H



Optional Anti-slip tape included that can be put on tread if desired



216D2: Deluxe Full-Size Captains Bed 61″ D x 81 $^1$ /2″ L x 59 $^3$ /4″ H 215D2: Queen 217D2: King 218D1: Twin-Single Drawer



**202:** Mission 48" Dresser 201/4" D x 48" L x 34" H OPTIONAL 208: Mission Dresser Mirror 21/2" D x 42" L x 431/4" H



219: Mission Chest on Chest 211/4" D x 353/4" L x 601/4" H



209: Mission Lingerie Chest 181/4" D x 243/4" L x 491/2" H



203: Mission Chest of Drawers 201/4" D x 333/4" L x 483/4" H



210: Mission Armoire/Ent. Center 21<sup>1</sup>/<sub>4</sub>" D x 36" L x 72 <sup>1</sup>/<sub>2</sub>" H

» Lockable slide out top with concealed storage

» 204S FEATURES:



C130/130: Mission Rocker 31" D x 231/2" L x 413/4" H



223: Mission Cheval Mirror 18" D x 263/4" L x 67" H

» Power port with 2 AC outlets

and 2 USB charging ports

» OPTIONAL P-22:



**201:** Mission 63  $^{''}$  Dresser 20  $^1$  /4  $^{''}$  D x 63  $^{''}$  L x 34  $^{''}$  H OPTIONAL 208: Mission Dresser Mirror  $2^1/2^{\circ}$  D x  $42^{\circ}$  L x  $43^1/4^{\circ}$  H

228: Optional Mirror 21/2" D x 58" L x 181/4" H



221: Mission Mule Chest 201/4" D x 63" L x 501/4" H



225: Mission 2 Drawer Nightstand 181/4" D x 243/4" L x 273/4" H



214: Mission 1 Drawer Night Stand 21″D x 24″L x 30″H





204: Mission 3 Dr Night Stand  $18^{1}$ /4" D x  $24^{3}$ /4" L x  $27^{3}$ /4" H



» 225 FEATURE:

PULLOUT TRAY

2045: Mission 3 Dr Night Stand with Slideout  $18^{1}$ /4" D x  $24^{3}$ /4" L x  $28^{3}$ /4" H



#### MANHATTAN BEDROOM COLLECTION



STURDY Compliant

The Manhattan Collection is contemporarily stylish with exceptionally clean lines. These beautifully crafted pieces are made with solid wood dovetail drawers, stylish modern pulls, and full-extension ball-bearing glides. Sharply splayed legs give it a sophisticated, yet well balanced, look. Modern Design — Old World Craftsmanship

#### BED OPTIONS

- HB: Headboard only
- **D2/D6:** 2 & 6 drawer storage options
- \*R6: Raised 6 drawer storage option PF: Platform Beds
- \* Manhattan RG Beds come with solid panel FB with grooves 22" high.
- TO ORDER: Simply add the abbreviation to the end of the item number. ORDER EXAMPLE: 6215D2

SHOWN: (122) Cocoa on Rustic Cherry with ST128-SBZ



**shown 6215**: Manhattan Queen Size Bed 63″D x 86″L x 54″H **6217**: King **6216**: Full **6218**: Twin



**6221:** Manhattan 12 Drawer Mule Chest  $19^3\text{A}^{\times}$  D x  $61^1\text{A}^{\times}$  L x  $50^1\text{A}^{\times}$  H **6228:** Contemporary Mule Chest Mirror  $1^1\text{A}^{\times}$  D x  $54^1\text{A}^{\times}$  L x  $18^1\text{A}^{\times}$  H



» Lockable slide out top with concealed storage



OPTIONAL P-22: » Power port with 2 AC outlets and 2 USB charging ports



NOTE: Installed inside concealed compartment.



**6204:** Man. 3 Drawer Night Stand 19<sup>3</sup>/<sub>4</sub>" D x 26" L x 30" H



**6204S:** Man. 3 Dr Night Stand with Slideout Top  $19^3\text{A}^{\text{\tiny{\#}}}\text{D} \text{ x } 26^{\text{\tiny{\#}}}\text{L} \text{ x } 30^{\text{\tiny{\#}}}\text{H}$ 



**6215D2:** Manhattan Queen Size 2-Drawer Captains Bed 63" D  $\times$  86" L  $\times$  54" H **6216D2:** Full **6217D2:** King **6218D1:** Twin/Single Drawer



**6201:** Man. 60  $^{\prime\prime}$  Dresser 19  $^3$ /4 $^{\prime\prime}$  D x 61  $^1$ /2 $^{\prime\prime}$  L x 34  $^1$ /4 $^{\prime\prime}$  H **6208:** Man. Dresser Mirror 1  $^3$ /4 $^{\prime\prime}$  D x 47  $^1$ /4 $^{\prime\prime}$  L x 41  $^1$ /4 $^{\prime\prime}$  H



**6219:** Manhattan Chest on Chest 19<sup>3</sup>/<sub>4</sub>" D x 33<sup>1</sup>/<sub>4</sub>" L x 63<sup>1</sup>/<sub>2</sub>" H



**6225:** Man. 2 Drawer Nighstand with Pullout Tray 17<sup>3</sup>/<sub>4</sub>" D x 24<sup>1</sup>/<sub>4</sub>" L x 28<sup>1</sup>/<sub>2</sub>" H



**6203:** Man. Chest of Drawers 19<sup>3</sup>/<sub>4</sub>" D x 33<sup>1</sup>/<sub>4</sub>" L x 50<sup>1</sup>/<sub>2</sub>" H



**6214:** Man. Night Stand 18" D x 24" L x 29" H

#### DT: CUSTOMIZABLE DINING TABLE PROGRAM



1 CHOOSE TOP SIZE						2 CHOOSE LEAF OPTIONS	
CODE	SIZE	MAX LEAF	MAX SELF STORE	CENTER 5TH LEG	0	No leaves NOTE: SOLID TOP - Grain running length wise.	
DT3648	36 x 48	2	2				
DT3654	36 x 54	2	2				
DT3660	36 x 60	4	2	Yes	2	2 – 12" Leaves	
DT3666	36 x 66	4	2	Yes			
DT3672	36 x 72	4	2	Yes			
DT4248	42 x 48	2	2		4	4 – 12" Leaves	
DT4254	42 x 54	2	2				
DT4260	42 x 60	4	4	Yes			
DT4266	42 x 66	4	4	Yes	`   	 	
DT4272	42 x 72	4	4	Yes		 	
DT4848	48 x 48	2	l NA				
DT4854	48 x 54	2	2		<u> </u>		
DT4860	48 x 60	4	4	Yes	1		
DT4866	48 x 66	4	4	Yes	1	1 	
DT4872	48 x 72	4	4	Yes	 	 	
			I				

CHOOSE YOUR TOP STYLE: (STANDARD 1" THICK TOP) ORDER CODE -STYLE **SC** – Straight Cut **RC** – Rounded Corners **CC** – Clipped Corners **BS** – Bowed Sides

**CHOOSE EDGE PROFILE:** ALSO AVAILABLE SR – Standard 3/8" Roundover

> 2" double thick top edges. Available only on CH - 3/8" Chamfer SC, CC, and RC.

**BV** – 1" Bevel **RB** – 1" Reverse Bevel

CHOOSE YOUR LEG OR PEDESTAL OPTIONS

DT: CUSTOMIZABLE DINING TABLE PROGRAM

LEGS

MISSION

(Â)

MI

ORDER EXAMPLE

**2T** 

» SIMPLY ADD CODE TO TOP STYLE: EXAMPLE: 2TSC

MOP DT3660-2-SC-RB-MOP RB 1: SIZE 2: LEAVES 3: TOP 4: EDGE 5: BASE ITEM NUMBER

CONTEMPORARY TRANSITIONAL (Â) (Â) TR CT

**PEDESTALS** 







LEGS & PEDESTALS ALSO AVAILABLE - 36" PUB HEIGHT: Simply add 36 before the code. EXAMPLE: 36MI.

(Â)

SH

MOP » | MONARCH

FSP (\*) | FARMSTEAD

CWP > | CROSSWAY

MIP D | MISSION



	OSE TOP SIZE			2	CHOOSE LEAF OPTIONS
CODE	SIZE	MAX LEAF	MAX SELF STORE	-1	ı
DT3636	36 x 36	2	NA	n	No leaves Note: solid top - Grain running length wise.
DT3642	36 x 42	2	2		
DT3648	36 x 48	2	2	1	1
DT3654	; 36 x 54	2	2	2	2 – 12″ Leaves
DT4242	42 x 42	2	NA	1	
DT4248	42 x 48	2	2	1	1
DT4254	42 x 54	2	2	1	1
DT4848	48 x 48	2	NA	1	

3 CHOOSE YOUR TOP STYLE: (STANDARD 1" THICK TOP) (FROM ABOVE)

» ADDITIONAL OPTION **OV:** Oval / Round for CASUAL SIZES

**CHOOSE EDGE PROFILE:** (FROM ABOVE)

**CHOOSE LEG OPTION OR SINGLE PEDESTAL:** (FROM ABOVE)

» ADDITIONAL OPTION for CASUAL SIZES

ALSO AVAILABLE 36" PUB HEIGHT: Simply add  $\bf 36$  before the code. EXAMPLE: 36SP.





#### **BEST SELLER / EASY ORDER OPTION**

These are the most popular configurations of this program. One easy step. Simply order the item code shown.





- » 36 D x 60 L x 30 H
- $^{\circ}$  2 12" Self-Storing Leaves
- » Shape; SC Straight Cut / Edge; SR Standard Roundover / Leg; Shaker



BSDT42: 42x60 Dining Table Bestseller

- » 42 D x 60 L x 30 H
- ) 2 12" Self-Storing Leaves
- » Shape; SC Straight Cut / Edge; SR Standard Roundover / Leg; Shaker

- » CHAIRS AVAILABLE WITH WOOD OR FAUX LEATHER SEATS (EXCEPT C431:) NUMEROUS COLORS TO CHOOSE FROM
- (N) ALL SIDE CHAIRS AVAILABLE IN 24" BAR HEIGHT. (EXCEPT C431) SIMPLY ADD "B" TO THE END OF THE ITEM #. EXAMPLE: C101B



C201/156: Laker Side Chair 38" H

C101/101: Venice Side Chair 38″ H

413/4" H

C131/131: Madison Side Chair C132/132: Madison Arm Chair 413/4" H

C231/133: Lincoln Side Chair 393/4" H

C232/134: Lincoln Arm Chair 393/4" H

C431: Simplicity Side Chair 31¹/₂″ H

C331: Tuscany Side Chair 40" H

C332: Tuscany Arm Chair 40" H













C931/781: Crossway side chair  $38^1/\!\!\!/_2{\tilde{\phantom{a}}}{}^{\prime\prime} H$ 

C932/782: Crossway Arm chair  $38^{1}/_{2}$  H

C731/481: Farmstead Side Chair

C732/482: Farmstead Arm Chair 41″ H

C831/881: Monarch Side Chair

C832/882: Monarch Arm Chair

C631: Fenmore Side Chair

C632: Fenmore Arm Chair

#### PUB TABLES / BARSTOOLS / BAR CHAIRS

» STANDARD WITH WOOD SEAT. ALSO AVAILABLE WITH FAUX LEATHER.

(NUMEROUS COLORS TO CHOOSE FROM.)

» SHOWN: BL Black Leather

» SHOWN: BUF **Buffalo Leather** 



**S630**/625: Bar Stool  $13^{\scriptscriptstyle 1} \slash 2\ensuremath{^{\prime\prime}}$  D x  $17^{\scriptscriptstyle 1} \slash 2\ensuremath{^{\prime\prime}}$  L x  $30\ensuremath{^{\prime\prime}}$  H



**S624**/623: Bar Stool 13" D x 17" L x 24" H

» ALL SIDE CHAIRS AVAILABLE IN 24" BAR HEIGHT.

> (\*EXCEPT C431) SEE CHAIR OPTIONS ABOVE. SIMPLY ADD "B" TO THE END OF THE ITEM #. **EXAMPLE: C731B**



C731B: Farmstead Bar Chair

» LOTS OF PUB HEIGHT OPTIONS!



- DT: Casual Dining Pub Table
- » See DT Program for details
- $\ensuremath{^{\mathsf{w}}}$  SHOWN DT4242 no leaf, 36  $\ensuremath{^{''}}$  H Single pedestal with C731B chairs

#### ENHANCE YOUR LIVING SPACE!

**9022**/722: Crossway Sofa Bar 21" D x 72" L x 36" H

Finally a great looking console that solves the issue of having a convenient place to serve drinks, eat dinner, do bookwork or homework in your living space! Whether it's serving drinks for a family gathering, or doing research on your laptop this is the perfect answer for adding a convenient multi-function work or serving area to your living space.



» Convenient shelf accessible from the Sofa.

» FEATURE

» OPTIONAL » Shelf under top for convenient storage P-22: Power Hub - 2 USB / 2 AC outlets

COUNTRYCLASSICCOLLECTION.COM - HANDCRAFTED IN LANCASTER PA

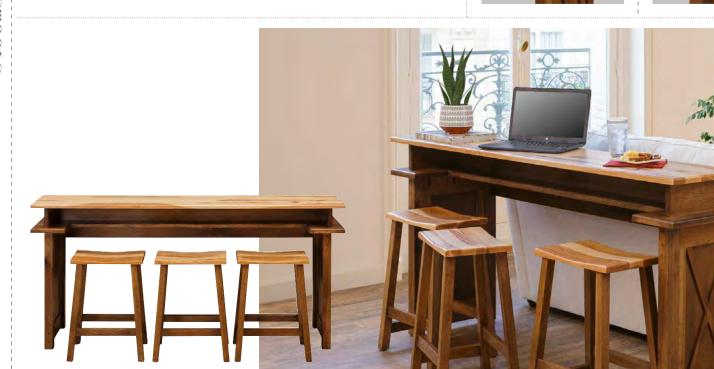




of phone chargers, glasses etc.



(Easily accessible from the Sofa or from the Bar side.)



PUB TABLES BARSTO OLS FENMORE DINING

Hints of aristocracy interwoven with solid well-balanced American value. Welcome to the Fenmore Collection. Graciously curved tops with beveled edges speak of elegance that is well grounded by substantial legs and tops. Scooped seats and generously contoured backs on the chairs make the Fenmore a pleasure to lounge in. Dine with class and gather in comfort.

» 6086 FEATURE:

» Convenient Self Storing leaves



») 6086/6110 FEATURE: » Graciously curved tops and beveled edges



≫ 6110 FEATURE: » Concealed Soft close hinges



» C631 FEATURE: » Comfortable contoured backs & seats



FOR MORE TABLE SIZES & STYLE CHOICES » SEE DT PROGRAM SECTION



6086: Fenmore Dining Table  $42\mathsecondsymbol{''}$  D x 60  $\mathsecondsymbol{''}$  L x 30  $\mathsecondsymbol{''}$  H

- » Extends: 84" L with 2-12" leaves » 2 Self-Storing Leaves



C631: Fenmore Side Chair 183/4" D x 19" L x 411/4" H



C632: Fenmore Arm Chair 183/4" D x 221/2" L x 411/4" H



6110: Fenmore Server 17″ D x 52″ L x 36″ H

#### INTRODUCING THE NEW SIMPLICITY DINING COLLECTION



Built on the foundation of a bygone era but with a modern flare. Welcome to the Simplicity collection. A simplistic design that takes its cues from the Shaker design but with a decidedly modern edge. Reverse beveled tops and tapered legs create a cultured appeal without getting complex. Its simplicity mastered.



FOR MORE TABLE SIZES & STYLE CHOICES » SEE DT PROGRAM SECTION

4086: Simplicity Extension Table

- $36\text{"}\,D\,x\,60\text{"}\,L\,x\,30\text{"}\,H$
- » Extends: 84" L with 2-12" leaves
- » 2 Self-Storing Leaves



SHOWN: (113) Michaels Cherry on Rustic Cherry Wood

with LY-OBK Hardware



4110: Simplicity Sideboard with doors  $18\text{``D x }52\text{``L x }39^1/2\text{``H}$ 



» C431 FEATURE:

» Reverse beveled tops



» C431 FEATURE: » Unique and comfy seat profile



» C431 FEATURE:: » Classy & sturdy tenons



SIMPLICITY DINING







( ) SHOWN ON RUSTIC CHERRY WOOD WITH 133: TUNDRA



» OPTIONS:

- » Available with wood or faux leather seat » Numerous leather colors to choose from
- » Available: 24" Height





9005/775: Crossway 5' Bench 14" D x 60" L x 18" H

» Also Available: **9003**/773: 3´ / **9004**/774: 4´

» STANDARD FEATURE: 9065-9165-9110W » Soft Close Concealed Hinge



» STANDARD FEATURE ON ALL ITEMS:

» Slightly eased corners enhance the warmth of design



» FEATURE:

» Goblet racks both sides



» OPTIONS:

» Wood seats or numerous faux leather choices



C931/781: Crossway side chair 18" D x 21" L x 381/2" H



C932/782: Crossway Arm chair 18" D x 261/4" L x 381/5" H

#### MISSION DINING COLLECTION

CROSSWAY DINING

» Extends: 76" L with 2-12" leaves » 2 Self-Storing Leaves

» Extends: 120" L with 4-12" leaves » 4 Self-Storing Leaves

42″D x 72″L x 30″H

ALSO AVAILABLE 9085/785: 72" Extension Table

The Mission Collection reflects a style of furniture known as Mission, Arts & Crafts, Craftsman, and Quaint, introduced to America by the designer Gustav Stickley. This traditional Mission line brings the heritage of strong family values and the beauty of American hardwoods into the conversation center of your home.

9110W/780: Crossway Server 21" D x 60" L x 343/4" H

» Concealed soft close hinges

» Shown with Optional 9088/788: Crossway Server Mirror with Brackets 1" D x 553/4" L x 191/4" H



**085:** Mission Large Extension Dining Table 42" D x 66" L x 30" H » Shown 131: Madison Chairs » SEE DT PROGRAM SECTION

FOR MORE TABLE SIZES & STYLE CHOICES



» OPTIONS:

» Available with wood or faux leather seat » Numerous leather colors to choose from

» Available: 24" Height

005: 5' Farm Bench 12" D x 60" L x 181/2" H

**004:** 4' Farm Bench 12" D x 48" L x 181/2" H



 $12\mbox{``}\,\text{D}\,\,\text{x}\,\,36\mbox{``}\,\text{L}\,\text{x}\,\,18\mbox{$^{1}$/$_{2}$''}\,\,\text{H}$ 



MISSION DINING

165: Deluxe Mission 3 Door China Hutch with Touch Lighting 201/2" D x 601/4" L x 78" H



162: Deluxe Mission China Hutch with Touch Lighting 201/2" D x 421/2" L x 78" H



223: Mission Cheval Mirror  $18\ensuremath{\text{^{\circ}}}\ D\ x\ 26\ensuremath{^{3}}\slass{\ensuremath{\text{4}}}\slass{\ensuremath{\text{4}}}\slass{\ensuremath{\text{4}}}\slass{\ensuremath{\text{4}}}\slass{\ensuremath{\text{4}}}\slass{\ensuremath{\text{4}}}\slass{\ensuremath{\text{4}}}\slass{\ensuremath{\text{4}}}\slass{\ensuremath{\text{4}}}\slass{\ensuremath{\text{4}}}\slass{\ensuremath{\text{6}}}\slass{\ensuremath{\text{4}}}\slass{\ensuremath{\text{4}}}\slass{\ensuremath{\text{6}}}\slass{\ensuremath{\text{6}}}\slass{\ensuremath{\text{6}}}\slass{\ensuremath{\text{4}}}\slass{\ensuremath{\text{6}}}\slass{\ensuremath{\text{6}}}\slass{\ensuremath{\text{6}}}\slass{\ensuremath{\text{6}}}\slass{\ensuremath{\text{6}}}\slass{\ensuremath{\text{4}}}\slass{\ensuremath{\text{6}}}\slass{\ensuremath{\text$ 



110: Mission Side Board  $19\text{``D x }52\text{``L x }39^{1}/_{2}\text{``H}$ 



**065B:** Mission 3-Door China Base 201/2" x 591/2" L x 35" H



063: Mission Buffet  $20\,{}^{\scriptscriptstyle 1}\!/_{\!\scriptscriptstyle 2}\text{{\it ``}}\,D\,$  x  $41\text{{\it ``}}\,L$  x  $35\text{{\it ``}}\,H$ 



FOR MORE TABLE SIZES & STYLE CHOICES

» SEE DT PROGRAM SECTION

MONARCH DINING

» SHOWN ON MAPLE WITH TWO TONE: NATURAL TOPS / 226: COFFEE BASES



8085: Monarch Dining Table  $42\,\H$ D x  $66\,\H$ L x  $30\,\H$ H

- » EXTENDS:
  - » to 102" with 3-12" boards » Self storing leaves



» OPTIONS:

» Wood seats or numerous faux leather choices



C831: Monarch Side Chair 18"D x 19"L x 39"H

8110W/880W: Monarch Wine Server

18" D x 52" L x 36" H

C832: Monarch Arm Chair 18″ D x 251/2″ L x 39″ H



- 14" D x 60" L x 18" H
- » Also available **8003**: 3′ **8004**: 4′

#### OPTIONS:

- » Available with wood or faux leather seat » Numerous leather colors to choose from
- » Available: 24" Height





8110/880: Monarch Server with Drawers 18" D x 52" L x 36" H

#### THE FARMSTEAD DINING COLLECTION

FOR MORE TABLE SIZES & STYLE CHOICES

» SEE DT PROGRAM SECTION



7085/485: Farmstead Dining Table 42″ D x 66″ L x 30″ H

» EXTENDS: » to 114" with 4 self storing leaves » OPTIONS:

» Wood seats or numerous faux leather choices



 $18^{1}/_{2}$  " D x  $18^{1}/_{2}$  " L x 41 " H



C731/481: Farmstead Side Chair C732/482: Farmstead Arm Chair 181/2" D x 251/2" L x 41" H



» Self storing leaves



» C731-C732 FEATURE:

» Rough sawn back and legs



» C763 FEATURE:

» Touch lighting plate groove in shelves



#### » OPTIONS:

RMSTEAD DINING

- » Available with faux leather or wooden seat with  $1^1/2^{\prime\prime}$  thick edge
- » Numerous leather colors to choose from
- » Available: 24" Height



**7005**/475: Farmstead 5´ Farm Bench **7003**/473: 3´ **7004**/474: 4´ 14" D x 48" L x 18" H





7110: Farmstead Server with 2 Doors and Center Drawers 171/4" D x 52" L x 36" H



7063: Farmstead Server with Glass Doors and Touch Lights









#### INTRODUCING THE NEW HOMESTEAD OCCASIONAL COLLECTION

HOMESTEAD OCCASIONALS

Envelope yourself in the inviting elements of the Homestead Occasionals. Gently curved tops extend a warm invitation that the classy arches and open spaces echo. This openness is perfectly balanced with solid legs and fashionable metal hardware. These speak of ageless endurance and boundless strength. Go ahead, let your living space radiate the ideal sense of welcome.



5097: Homestead 2 Drawer Sofa Table 15" D x 46" L x 29" H





» STANDARD FEATURES: » Curved tops for a softer inviting appeal





5035: Homestead Phone Stand with Drawer 15″ D x 18″ L x 29″ H



5044: Homestead Console Table with Drawer 15″ D x 36″ L x 29″ H



5045: Homestead Coffee Table with Drawer 24" D x 50" L x 18" H



5060: Homestead End Table with Drawer 26″D x 20″L x 23″H





» STANDARD FEATURES: » Soft close, self-closing hinges



» STANDARD FEATURES: » Attractive braces and paneled doors & sides

#### INTRODUCING THE NEW FARMSTEAD OCCASIONAL COLLECTION



"A journey of a thousand miles begins with a single step". That step was taken over a quarter century ago with a young boy dreaming of creating value through solid, enduring craftsmanship. This striking collection is designed to commemorate the old Farmstead where the journey began. The attractive braces on the doors and the paneled sides reflect the styling of the old dairy barn where the hard work and integrity behind the vision were fostered.



- Top lifts to be used as a desk or table
- » Castors for easy movement
- » Concealed storage



7180: Farmstead 80" Entertainment Center 19" D x 80" L x 26" H » Classy 5-piece drawer fronts



7106: Farmstead Chairside Table with Door & Drawer 20" D x 16" L x 26" H



(») 7102-7106 OPTIONS

» **H-02:** Dual USB charging hub

7145: Farmstead Coffee Table with Drawer 24" D x 48" L x 18" H



7142: Farmstead Lift Top Coffee Table 24" D x 48" L x 19" H



7160: Farmstead 60" Entertainment Center 19" D x 60" L x 26" H » Classy 5-piece drawer fronts



7102: Farmstead End Table with Door & Drawer  $20\,\H$  D x  $20\,\H$  L x  $23\,\H$  H



» 7102-7106 OPTIONS » **H-WC:** Wireless Phone charging hub



» 437 FEATURE: » 2 AC, 2 USB power ports



NEW\* Design

437: Simplicity Lifttop Chairside Table 24″ D x 15″ L x 23″ H

 $(\Bar{\begin{tabular}{l} > \end{tabular}})$  FEATURE  $\Below{\begin{tabular}{l} > \end{tabular}}$  Beveled drawer fronts add a touch of distinction



» SHOWN ON RUSTIC HICKORY WITH (2T) TWO TONE: NATURAL TOPS / OCS 119: CAPPUCCINO BASES

Meet nostalgia with a modern flare. Welcome to the Simplicity collection. A simplistic design that takes its cues from the Shaker era but with a decidedly modern edge. Reverse beveled tops, tapered legs and beautifully beveled drawer fronts create a cultured appeal without getting complex. Its simplicity mastered.



436: Simplicity End Table 28" D x 20" L x 23" H



431: Simplicity Chairside 24" D x 131/2" L x 23" H



 $(\ )$   $\mathbf{FEATURE}$  » Reverse beveled tops

434: Simplicity Wedge Table 24" D x 16-9" L x 23" H



424: Simplicity Console Table

15" D x 30" L x 29" H

reconfigured (Consists of: 4032-4033-425)  $\ \ \text{``File drawer-holds'}$ letter or legal size » Keyboard drawer » Dual USB charging port in drawer

Design 24" D x 20-13" L x 23" H

 $\mathbf{NEW}\star$  4047: Simplicity 36" Square Coffee Table

DESIGN 36" D x 36" L x 18



429: Simplicity Sofa Table 15" D x 48" L x 29" H



VEW \* 4033: Simplicity Printer Stand DESIGN 22" D x 20" L x 30" H



\* NEW \* 4100: Simplicity 4 Door Ent Ctr Design w/ Drawers and Media Slot 18" D x 65" L x 36" H

419: Simplicity Large Writing Desk

427: Simplicity Coffee Table

20" D x 40" L x 18" H

SIMPLICITY OCCASIONALS



425: Simplicity Ladies Writing Desk

20" D x 40" L x 30" H

4105: Simplicity 2 Door Ent Ctr w/ Glass Doors Design 18" D x 46 L x 29" H



417: Simplicity Small End Table

18" D x 18" L x 23" H

\* NEW \* 4104: Simplicity 2 Door Console Design Table w/ Drawer 15" D x 40 L x 29" H



 $_{\star\, {
m NEW}\, \star}$  4103: Simplicity Coffee Table w/ Doors Design 22" D x 44 L x 18" H



 $_{\star\, {
m NEW}\, \star}$  4102: Simplicity End Table Design w/ Door and Drawer 201/4" D x 201/2" L x 23" H



4106: Simplicity Chairside \*NEW\* Design Table w/ Door and Drawer 201/2" D x 17" L x 26" H



4188: Simplicity 70" L Desk 3 Pc. 22″ D x 70″ L x 30″ H



4032: Simplicity Students Desk 22″ D x 50″ L x 30″ H







» 4188/4032 FEATURE: » File drawer – holds letter or legal size





#### INTRODUCING THE HARMONY OCCASIONAL COLLECTION



HARMONY OCCASIONALS

With our eventful on the go lifestyles, what is needed is a refreshing breath of simple elegance. Coupled with the reassurance of enduring peace that forest hardwoods commune to our spirit, this minimalist yet inviting collection expresses a quiet strength you will love returning to.



2027: Harmony Coffee Table 20" D x 40" L x 18" H



2030: Harmony Chairside Table 14" D x 24" L x 23" H



2034: Harmony Wedge Table 16" D x 24" L x 23" H



2026: Harmony End Table 18" D x 18" L x 23" H



2037: Harmony Plant Stand 14" D x 14" L x 29" H



2044: Harmony Console Table 15" D x 30" L x 29" H

(») FEATURE

» Beveled tops create a refreshing breath of simple elegance



(») FEATURE

» An understated taper completes the sense of quiet strength



#### (») NEW SPECIES: POPLAR HARDWOODS

» Exclusively available for the Harmony Occasional Collection

#### Why choose Poplar:

- » Great value
- » Striking wood patterns and coloration
- » Excellent for solid paint colors





#### THE CROSSWAY COLLECTION

» Tastefully designed with metal accents. » Soft, eased edges and rounded corners

Crossway speaks of new roads.... go ahead, take the road less traveled, embrace the tastefully modern appeal of this collection. Soft, eased edges and rounded corners make this transition a delight. The appeal is completed with metal rods that beautifully fulfill the crossing from transitional to modern taste while remaining open and inviting.

# **»** SHOWN ON MAPLE WOOD WITH 121: SMOKE



**9089**/729: Crossway Large Entertainment Table with Drawer and Adjustable Shelves 18" D x 56" L x 29" H



9036/728: Crossway 3' Bookcase 12" D x 36" L x 47" H



9024/726: Crossway 2' Bookcase 12"D x 24"L x 47"H



9045/725: Crossway Large Coffee Table with Drawer 241/4" D x 50" L x 18" H



» FEATURES:

- » Top lifts to be used as desk or table
  - » Concealed storage
  - » Comes with casters for easy mobility



9042/725LT: Crossway Lift Top Coffee Table 24<sup>1</sup>/<sub>4</sub>" D x 50" L x 19" H



CROSSWAY OCCASIONALS

9060/720: Crossway Large End Table with Drawer 26" D x 20" L x 23" H



9031/730: Crossway Chairside Table with Drawer 22<sup>1</sup>/<sub>2</sub>" D x 15" L x 23" H



9035/735: Crossway Phone Stand with Drawer 14" D x 16" L x 29" H



9034/734: Crossway Wedge Table 24" D x 18-11" L x 23" H

#### » STANDARD FEATURES:

- » File drawer holds letter or legal size
- » Classy side panels » Dual USB charging port in drawer









9097/727: Crossway 2 Drawer Sofa Table 14" D x 46" L x 29" H



9044/724: Crossway Console Table with 2 shelves and Drawer 14″D x 36″L x 29″H



9032/732: Crossway Students Desk with File Drawer and USB Port 20″D x 50″L x 30″H SHOWN 101: Venice Chair



- » **H-12:** Power hub -1 AC outlet and 2 USB charging ports
- » P-60: Optional power strip with 6 AC outlets



P-60

#### MISSION OCCASIONALS



**034:** Mission Wedge Table **060:** Mission End Table 24" D x 18-11" L x 23" H



26" D x 20" L x 23" H



026: Mission End Table 18"D x 22"L x 23"H



» OPTIONS:

26" D x 14" L x 23" H

ports, mounted in top



031: Mission Chairside Table 030: Mission Chair Side End Table 033: Mission Magazine Table 106: Mission Chair-Side Table 102: Mission End Table 26" D x 14" L x 23" H



15"D x 21"L x 25"H



20" D x 161/2" L x 261/4" H



201/4" D x 201/2" L x 23" H



103: Mission 2 Door Coffee Table 22"D x 44"L x 18"H



045: Mission Large Coffee Table 25" D x 50" L x 18" H

MISSION OCCASIONALS



027: Mission Coffee Table 18"D x 42"L x 18"H



» **H-S2:** Dual USB charging port in back of KB drawer. » H-L3: Power Hub - 1 AC outlet & 2 USB Charging

**032:** Mission Library Desk w/ Keyboard Drawer **050:** Mission Computer Table 25″D x 50″L x 30″H



20 " D x 32 " L x 30 " H



104: Mission Hall Console 14" D x 391/2" L x 281/2" H



041: Mission 3 Drawer Sofa Table 15″D x 60″L x 29″H



044: Mission Console 15″D x 36″L x 29″H



**097:** Mission 2 Drawer Sofa Table 15″D x 46″L x 29″H



**078:** Mission Laptop Server 18" D x 14" L x 273/4" H



079: Mission Sofa Server 14" D x 12" L x 273/4" H



14"D x 16"L x 30"H





12<sup>1</sup>/<sub>2</sub>" D x 12<sup>1</sup>/<sub>2</sub>" L x 30" H 4<sup>1</sup>/<sub>2</sub>" D x 46" L x 17<sup>1</sup>/<sub>2</sub>" H



**061:** Mission Deacon's Bench 18" D x 44" L x 451/4" H





**046:** Mission 2' Bookshelf 12″D x 24″L x 47″H







**046B:** Mission 2' Bookshelf w/ Back 11" D x 24" L x 50 1/2" H



**048B:** Mission 3' Bookcase w/ Back **081:** Mission Bookcase Console 11″ D x 36″ L x 501/2″ H



12″D x 36″L x 30″H



#### ENTERTAINMENT PROGRAM

#### ORDER EXAMPLE

16 60

**FLAT PANEL** 

EN-16-60-G-FP

DEPTH LENGTH CENTER DOOR

SIDE DOOR

ITEM NUMBER



#### ASK YOUR SALES ASSOCIATE:

Step-by-step they will walk you though our flexible entertainment ordering program.

#### STANDARD FEATURES:

- » Base cabinets 30" high
- Adjustable solid wood shelves. (Bases; 2 each compartment Tops; 1 each)
- » Wiring holes in each compartment on bases and in center bottom of tops

**DESIGN YOUR CABINET:** 





» Standard with 2 glass doors in center







72" 84"





RP: Raised Panel Door



**DESIGN YOUR TOP UNIT (OPTIONAL):** 



**CHOOSE YOUR DEPTH** 

**CHOOSE YOUR LENGTH** 

**CHOOSE YOUR HEIGHT** 

12"

(OPTIONAL) CHOOSE CROWN MOLDING OR FLUSH CUT

» Choose to add crown molding or flush cut to create wall units



C: Crown Molding



F2: Flush cut both sides FL: Flush cut left side FR: Flush cut right side

Flush cut tops to create wall units

(OPTIONAL) CHOOSE YOUR LED LIGHTING » Choose to add dimmable LED accent lighting



**LED:** Dimmable accent lighting

ENDLESS POSSIBILITIES Combine our Entertainment Options with our Bookcase program to create and entire **Entertainment Wall Unit!** 



SEE OUR ENDLESSLY CUSTOMIZABLE **BOOKCASE PROGRAM FOR DETAILS** 

ENTERTAINMENT PROGRAM

#### BEST SELLER / EASY ORDER OPTION

These are the most popular configurations of this program. One easy step. Simply order the item code shown.



**BSEN60:** 16x60 Entertainment base Bestseller

» 16 D x 60 L x 30 H

» RP: Raised Panel Side Doors



BSEN72: 20x72 Entertainment base Bestseller

- 20 D x 72 L x 30 H
- » **FP**: Flat Panel Side Doors









#### DESIGN YOUR IDEAL BOOKCASE OR WALL UNIT

ASK YOUR SALES ASSOCIATE: (») Step-by-step they will walk you though our flexible bookcase ordering program.

ORDER EXAMPLE 60 PS FP LED B60-12-36-PS-FP-C-LED 12 36 C HEIGHT DEPTH CROWN LIGHTING MLD (OPTIONAL) ITEM NUMBER WIDTH STYLE

> F2: Flush cut both sides FL: Flush cut left side FR: Flush cut right side

**CHOOSE YOUR HEIGHT** 30", 36", 48", 60", 72", 84"

**CHOOSE YOUR DEPTH** 12", 16", 20"

**CHOOSE YOUR WIDTH** 

\*60" wide will come with divider in center.

(OPTIONAL) CHOOSE YOUR CROWN MOLDING » Choose to add crown molding or flush cut to create wall units

C: Crown Molding

SEE MASTER CATALOG FOR MORE DETAILS!

Flush cut tops to create wall units » Height Options

**CHOOSE YOUR STYLE** 

24", 30", 36", 42", 48", \*60"



PS: Panel Sides

CLASSIC

BOOKCASE

PROGRAM

S: Solid/Smooth Sides

(OPTIONAL) CHOOSE YOUR DOOR STYLE





FP: Flat Panel Door RP: Raised Panel Door



G: Glass Door



**BEST SELLER / EASY ORDER OPTION** 

These are the most popular configurations of this program. One easy step. Simply order the item code shown.



ENTERTAINMENTS

BSB48-1: 48" Bookcase with 1 Door Bestseller

» 12 D x 24 L x 48 H

Sides: Solid / Door: Raised Panel



**BSB48-2:** 48" Bookcase with 2 Doors Bestseller

» 12 D x 36 L x 48 H

Sides; Solid / Doors Raised Panel



BSB60: 60" Bookcase Bestseller

» 12 D x 36 L x 60 H

Sides; Solid / Open



BSB72: 72" Bookcase with Doors Bestseller

» 12 D x 36 L x 72 H

Sides; Solid / Bottom Door; Flat Panel



4100: Simplicity 4 Door Ent Ctr w/ Drawers/Media Slot 18" D x 65" L x 36" H



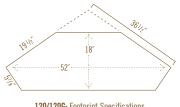
117G: Mission 3 Dr. Media Cabinet 20″D x 53″L x 30″



4105: Simplicity 2 Door Ent Ctr w/ Glass Doors 18" D x 46 L x 29" H



120G: Mission Corner Ent. 18" D x 52" L x 30" H



120/120G: Footprint Specifications



117: Mission Media Cabinet 20″D x 53″L x 30″H



100B: Mission TV Ent. Center 20″D x 62″L x 32″H



105: Mission Ent. Cabinet 20″D x 44″L x 30″H



9089/729: Crossway Large Ent. Table with Drawer and Adjustable Shelves 18" D x 56" L x 29" H



119: Mission Ent. - Wood Doors 18" D x 441/4" L x 30" H



119/119G: Footprint Specifications





#### OFFICE COLLECTIONS

Whether yours is a casual space at home or an executive office at work. What matters is function and style. You can find both in our selection of office furnishings. Choose from smaller multipurpose desks for your living space or student dorm to larger executive desks and accessories for those larger office spaces. No matter your work environment, make a statement. Work with class.

(3) OPTIONAL FEATURES ON: 180, 181, 188, 191, 198

- » **H-12:** Power hub -1 AC outlet and 2 USB charging ports
- » P-60: Optional power strip with 6 AC outlets » **H-02:** Optional Small Hub with 2- USB ports in KB drawer





P-60



H-02



180: Mission 55" Executive Desk 25" D x 55" L x 30" H



181: Mission 66" Executive Desk with 135: Chair 29" D x 66" L x 30" H

® STANDARD FEATURES ON: 180,181,188, 191,198 » Adjustable dividers for the 2 top pencil drawers



» FEATURE: » Keyboard drawer



» Large file drawers, holds letter or legal files



» OPTIONS: » Available with faux leather or wooden seat with numerous leather colors to choose from



**193:** Mission Regular 3 Drawer File 27″ D x 22″ L x 43″ H



188: Mission 70" L Desk

**192:** Mission Regular 2 Drawer File 27" D x 22" L x 30" H



197: Mission 2 Drawer Lateral File  $21^{\scriptscriptstyle 1}\text{/}_{\scriptscriptstyle 4}\text{``D}$  x  $34^{\scriptscriptstyle 1}\text{/}_{\scriptscriptstyle 2}\text{``L}$  x 30``H



198: Mission 55" Desk with 2 File Drawers 25" D x 55" L x 30" H



**191:** Mission 66" Desk with 2 File Drawers 29″ D x 66″ L x 30″ H



C135: Mission Office Chair with Gas Lift 25" D x 25" L x 46" H

#### VIEW OUR OTHER OFFICE COLLECITONS ONLINE —TO LEARN MORE — PLEASE SCAN THE QR CODES or GO TO CountryClassicCollection.com.



CROSSWAY OFFICE



FARMSTEAD OFFICE



MANHATTANOFFICE



SIMPLICITY OFFICE















#### INFINITY OCCASIONAL PROGRAM

#### ORDER EXAMPLE

20

HEIGHT

WIDTH

DEPTH

STYLE

IF-20-12-20-0 ORDER NUMBER

Breathe a sense of timeless order into your living space with this versatile and classic look. With today's many distractions and overconnected lifestyle, we all desire that sense of simplicity and symmetry in our lives and this design brings just that. Because we know that your habitat is unique, we are providing a collection to provide the simple choices you need to have this timeless design fit right into your living space. Ideal solutions - here to Infinity.

#### STANDARD FEATURES:

- (3) A: Adjustable shelves (1 per section for 20" High / 2 per section for 30" High)
- » **B:** Concealed Soft close hinges on doors
- » C: Fitted & finished backs, cabinets can be set in middle of room









20", 30"

#### ASK YOUR SALES ASSOCIATE:

Step-by-step they will walk you though our versatile occasional program.

# **CHOOSE YOUR HEIGHT**

- **CHOOSE YOUR DEPTH** 12", 16"
- **CHOOSE YOUR WIDTH** (SECTIONS: 1-2-3-4) 20", 40", 60", 80"
- **CHOOSE YOUR STYLE** 
  - W: Wood Door G: Glass Door
  - \*Open comes standard with no back
- Enjoy!

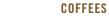
INFINITY OCCASIONAL PROGRAM

HVE

LIFT DESK PROGRAM

#### © CREATE YOUR IDEAL...

**ENDS** 







**CONSOLES** 



#### **ENTERTIANMENTS**



STYLE OPTIONS

S Glass S Wood S Open (No Back)







#### REVIVE LIFT DESK PROGRAM

Available with or without Keyboard Drawer



- LD60D: Revive 60" Lift Desk w/KB Drawer & Electric Lift Base 29" D x 60" L x 431/2" H
  - » Electric lift base with height adjust from  $28^{\text{\tiny 1}}/\text{\tiny 2}'' 43^{\text{\tiny 1}}/\text{\tiny 2}''$ » 3 memorized height presets Options:
  - » LD60: Revive 60" lift desk (without) drawer
  - » Numerous power options
- » Available with or without Keyboard Drawer



LD50: Revive 50" Lift Desk with Electric Lift Base 29" D x 50" L x 43 $^{1}/_{2}$ " H

» Electric lift base with height adjust from  $28^{1}/2^{\prime\prime}-43^{1}/2^{\prime\prime}$ 

» 3 memorized height presets » Shown with Optional Power Ports

Options: » LD50D: Revive 50" Lift desk (with) keyboard drawer

» Numerous power options









Features: » File Drawer: Holds letter or legal size

- files insert left to right

Rise to the challenge! Increase your focus, fitness and energy with our Revive Lift Desk. This unique electric lift desk comes in 2 sizes with optional power ports and can be ordered with or without a Keyboard Drawer.

#### **BENEFITS:\***

- » Improves energy levels, focus & concentration
- » Reduces Stress
- » Reduces risk of heart disease & diabetes Findings from research on using standing desks
- at the American Medical Assn., Stanford 'University and Texas A&M University

#### **STANDARD FEATURES:**

- » A: Electric up/down with 3 memorized presets
- » **B:** Easily adjustable Leg Levelers
- » Quiet operating motors
- Safely stops if there is an object in the way
- » Sturdy metal base with 220 lb. capacity









- » Standard mounting: bottom back edge of top
- **B.** H-12: Optional round power hub: 1 AC outlet & 2 USB ports
  - » Standard mounting: center of top towards back edge
- C. H-O2: Optional small charging hub: 2 USB ports
- » Standard mounting: right side rail towards back of desk
- **D. H-WC:** Optional wireless charging hub
  - » Standard mounting: center of top towards back edge
- E. P-244: Optional Deluxe power port: 9 ports
  - » Standard mounting: center of top towards back edge Ports include: 2 AC, 2 USB Charging, 2 USB Data, 1 HDMI, 1 RJ45, 1 RJ11